



# **Bollard**

LT-XL is a bollard with a strong personality and design. Three kinds of light distribution guarantees an optimum light distribution. Its solid structure and robustness make it suitable for the installation in urban environment.





#### LT-XL-10W-XXXK-TX



# 

#### **Light Source Technical Data**

Light source type:	CREE3030
Colour temperature:	3000-4000K
Rated luminaire luminous flux:	900lm
Rated input power:	10W
Luminaire efficacy:	90lm/W
Color Rendering Index:	CRI 80
Standard Deviation Color Matching:	MacAdam step 3

#### Power Supply Technical Data

Voltage (AC):	220-240Vac
Frequency (AC):	50/60Hz
Options:	DALI2; PUSH
Surface treatment :	Polyester powder coating
Surface color :	Black

#### **Technical Installation Data**

Electrical insulation class:	1
Protection class IP:	IP65
Mechanical resistance:	IK06
Weight:	2.45Kg
Power cable:	1m - 3*1.0mm²

#### Temperature and life time Technical Data

LED Lifetime:	Ta 25°C L80 B10 70.000h
LED LITEUME.	Ta 40°C L80 B10 50.000h
Lifespan of the LUMINAIRE:	Ta 40°C > 50.000h
Performance ambient temperature:	Tq 25°C
Operating ambient temperature range:	da -30°C a +40°C
Storage temperature range:	da -30°C a +40°C

#### Accessories:

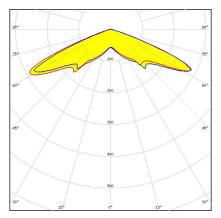


#### FLANGE FOR BOLLARD

120 mm flange to be fixed in concrete with stainless steel screws for fixing in the ground.

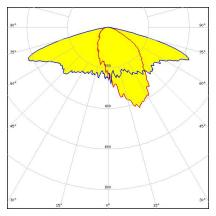
\*Need to be purchased separately

# Type V



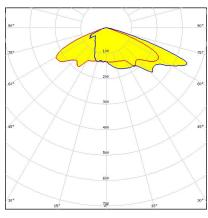
IESNA Type V (square) beam for wide areas such as car parks.

## Type II



IESNA Type II (medium) beam, applicable for European P-class standard pedestrian lighting and M-class roads

### Type IV



IESNA Type IV for wider roads and area lighting like car parks and yards.